



# Anxiety Regarding COVID-19 Is Related to Attentional Control: The Mediating Role of Anxiety Sensitivity

Yawen Guo<sup>1</sup>, Haibo Yang<sup>1\*</sup>, Jon Elhai<sup>2</sup> and Dean McKay<sup>3</sup>

<sup>1</sup> Faculty of Psychology, Tianjin Normal University, Tianjin, China, <sup>2</sup> Department of Psychology, University of Toledo, Toledo, OH, United States, <sup>3</sup> Department of Psychology, Fordham University, New York, NY, United States

**Background:** As an emergent public health event, COVID-19 has had a significant impact on mental health, particularly causing anxiety. Some cognitive-affective related studies have demonstrated that attentional control is related to levels of anxiety. More specifically, recent research has shown that anxiety sensitivity is uniquely associated with mental health responses to COVID-19. The aim of the current study was to investigate the role of anxiety sensitivity during COVID-19 outbreak period, especially physical and cognitive concerns, in relation to attentional control and anxiety.

**Methods:** It is a questionnaire study. A total of 464 participants were recruited through online sampling between February and March, 2020. They were surveyed by the Attentional Control Scale (ATTC), Anxiety Sensitivity Index-3 (ASI-3) and Depression Anxiety Stress Scale-21 (DASS-21). Data were analyzed using descriptive statistics and correlation analysis. We also tested the mediating effect.

**Results:** The results showed that attentional control is negatively correlated with physical concern, cognitive concern and anxiety. And results support that physical and cognitive concerns play a mediating role between attentional control and anxiety.

**Conclusions:** Anxiety sensitivity plays a mediating role between attentional control and anxiety. These findings can help effective prevention and intervention of anxiety.

Keywords: COVID-19, attentional control, anxiety, anxiety sensitivity, cognitive-affective factor

#### **OPEN ACCESS**

#### Edited by:

Elnara Shafiyeva, Baku State University, Azerbaijan

#### Reviewed by:

Marcos Vasconcelos Pais, University of São Paulo, Brazil Morteza Arab-Zozani, Birjand University of Medical Sciences, Iran

# \*Correspondence:

Haibo Yang yanghaibo@tjnu.edu.cn

#### Specialty section:

This article was submitted to Public Mental Health, a section of the journal Frontiers in Psychiatry

Received: 22 May 2021 Accepted: 16 July 2021 Published: 11 August 2021

#### Citation:

Guo Y, Yang H, Elhai J and McKay D (2021) Anxiety Regarding COVID-19 Is Related to Attentional Control: The Mediating Role of Anxiety Sensitivity. Front. Psychiatry 12:713279. doi: 10.3389/fpsyt.2021.713279

#### INTRODUCTION

The coronavirus disease 2019 (COVID-19) has become a huge threat all over the world as a pandemic, many countries are currently experiencing the second or third wave of the on-going COVID-19 pandemic, which may also lead to mental health problems of different groups. Recently, there have been numerous studies on individual anxiety during the pandemic (1–3). Wang et al. (3) found that the most common emotional response of people during the pandemic is anxiety. And another study found that prevalence of anxiety among college students during this pandemic was 27% (4). However, less is known about psychological factors that contribute to anxiety during the pandemic.

Anxiety is an aversive emotional and motivational state occurring in threatening circumstances (5). A large number of studies have shown that anxiety has important effects on physical and mental health (6), academic performance (7, 8), and interpersonal relationships (9). In the context of a widespread threat of infection, anxiety is expected, but since larger proportions of the population

1

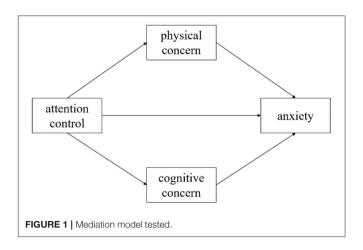
experience it, the consequences are more evident. Individuals with pre-existing anxiety conditions, has more severe consequences (10).

Previous studies showed that cognition and emotion are interdependent and interactive, and their neural mechanisms have functional integration, which together constitute the basis of behavior (11-13). Cognition is a necessary condition for emotion. As a part of cognitive processing, attention impacts emotional experience. For example, previous work found that in a preview search task, previewed distractors were consistently devalued, as compared with non-previewed distractors, despite longer exposure and being associated with an easier task (14). Attention bias is a phenomenon whereby individuals have higher sensitivity, and pay selective attention to specific stimuli (15). From an evolutionary perspective, this bias has adaptive meaning. Attention bias not only affects individuals' behaviors, but also their emotions (16). Attention bias to emotional information is an important factor in maintaining people's anxiety (17).

Attentional control is the general ability to regulate attention related to positive and negative reactions, reflecting the voluntary control of attention guided by expectations and motivations (18). Attentional control plays an important role in regulating the response to threat information. Many studies have explored the relationship between attentional control and negative emotions, such as anxiety symptoms (5, 19), and depression symptoms (20, 21). These studies showed that attentional control is an important contributor to anxiety and depression. Reinholdt-Dunne et al. (21) further evaluated the relationship between the two dimensions of attentional control and anxiety and depression. They found that a higher ability to concentrate is associated with a lower level of anxiety, and a higher ability to shift attention is associated with a lower level of depression.

Studies on anxious individuals have found that impaired attentional control systems can make individuals more likely to attend to threatening stimuli, which ultimately leads to increased anxiety levels (22). Derryberry and Reed (18) found that individuals with poor attentional control showed a bias toward threat stimuli after 500 ms, while individuals with better attentional control handled threat stimuli well and better diverted attention from threats. These studies suggest that attentional control affects anxiety by influencing a bias toward threatening stimuli. However, previous studies explored the direct effect of attentional control on anxiety, while lacking further investigation of the mediating variables between attentional control and anxiety. Exploring such mediating variables can help build up effective prevention and intervention of anxiety. The present study introduces another variable, anxiety sensitivity, to investigate the indirect effects of attentional control on anxiety.

Anxiety sensitivity refers to a cognitive-affective individual difference factor of the fear of bodily sensations, fearing that these sensations have harmful consequences (23). Individuals with high anxiety sensitivity tended to experience various negative emotions. It is a tendency to perceive symptoms of anxiety as being harmful, has been postulated as a cognitive risk factor for the development of anxiety disorders (24). Since the formulation of the anxiety sensitivity construct, it has been shown associated



with the full range of anxiety disorders (25-28). As a part of cognitive processing, attentional control is expected to affect the emotional response, and thus affect anxiety sensitivity. Most existing studies focused on anxiety sensitivity as a whole, but few studies have explored its specific dimensions. Anxiety sensitivity is comprised of three broad sub-components: physical concern, cognitive concern, and social concern. Physical concern refers to the fear of physical sensations caused by anxiety, cognitive concern refers to the fear of losing control of cognitive or mental incompetence when facing stress or anxiety, and social concern is the apprehension that others will observe the sufferer experiencing anxiety. In light of increased concerns over infection during the COVID-19 pandemic, it would be expected that the public have greater interoceptive awareness, in a manner similar to anxiety sensitivity. Recent analyses have suggested a prominent role for anxiety sensitivity in fear of contracting COVID (1).

In summary, it can be seen that there is a correlation between attentional control and anxiety, but this relationship may be regulated by anxiety sensitivity. Therefore, this study surveyed people during the COVID-19 pandemic to evaluate the role of anxiety sensitivity during this particular period, especially two dimensions, physical concern and cognitive concern, in relation to attentional control and anxiety. This study proposes the hypothesis (as shown in **Figure 1**): physical and cognitive concerns play mediating roles between attentional control and anxiety.

#### **METHODS**

### **Participants and Procedure**

We conducted a cross-sectional online survey of Chinese adults between February-March, 2020. Participants were invited by using the commonly-used Chinese social media app "WeChat" (29). Participants were primarily from Tianjin, but there were also respondents from 28 other provinces including Henan, Hebei, Sichuan, and Shanxi in China. Interested participants were shown an online informed consent statement and, for those agreeing, a Chinese language online survey hosted on Survey Star. All procedures performed in the present study

TABLE 1 | The distribution of anxiety levels in this sample.

	Anxiety level						
	Normal (n = 255)	Mild (n = 41)	Moderate (n = 94)	Severe (n = 34)	Extremely (n = 40)		
Female (%)	87.06	87.80	82.98	76.47	67.50		
Age, $M \pm SD$	$21.28 \pm 4.15$	$22.07 \pm 5.18$	$21.88 \pm 3.79$	$21.41 \pm 2.87$	$22.08 \pm 2.41$		
Education level							
Middle school (%)	0	2.44	2.13	0	2.50		
High school (%)	0.78	12.20	2.13	5.88	2.50		
Secondary vocational technical school (%)	1.18	0	2.13	5.88	5.00		
University (bachelor degree) (%)	84.31	68.29	82.98	73.53	67.50		
University (MD/PhD) (%)	13.73	17.07	10.64	14.71	22.50		

were in accordance with the ethical standards of the Chinese Psychological Society (https://www.cpsbeijing.org/) and with the 1964 Helsinki Declaration and its later amendments or comparable ethical standards. The study was approved by the local ethics committee at Tianjin Normal University, Tianjin, China. Informed electronic consent was obtained from all participants included in the study.

A total of 569 people participated and completed the survey, after excluding those who answered too quickly, those whose answers had not been seriously considered (the answers are inconsistent or the answers are the same for at least ten consecutive questions), and those whose scores were outside  $\pm 3$  standard deviations.

#### Instruments

#### **Attentional Control Scale**

The ATTC is a 20-item self-report instrument that assesses general ability of participants in attentional control (18). Items are rated along a four-point scale from "1= almost never" to "4= always." Higher scores indicate better attentional control. Internal consistency (coefficient alpha) for the present sample was 0.81.

# Anxiety Sensitivity Index-3rd Edition

The ASI-3 is an 18-item measure that assesses anxiety sensitivity along three dimensions—physical, social, and cognitive concerns—with 6 items for each subscale (30). There is also a valid total score. Items are rated along a five-point scale from "0 = very little" to "4 = very much." The Chinese version was employed in this study, which has a comparable factor structure (31). This study selected the physical concern and cognitive concern dimensions. Internal consistency for the present sample was 0.87 for physical concern and 0.86 for cognitive concern.

#### **Depression Anxiety Stress Scale-21**

The DASS-21 is a 21-item self-report instrument, with symptom ratings over the past week. The instrument employs a Likert-type scale from "0 = Did not apply to me at all" to "3 = Applied to me very much, or most of the time." We analyzed only the 7 anxiety items. Lovibond and Lovibond (32) categorized DASS-21 anxiety scores into normal (0–7), mild (8–9), moderate (10–14), severe (15–19), and extremely ( $\geq$ 20). The anxiety subscale

**TABLE 2** | Correlation matrix of attentional control, physical concern, cognitive concern, and anxiety (n = 464).

Variable	$M \pm SD$	1	2	3	4
Attentional control	52.108 ± 7.134				
2. Physical concern	$6.810 \pm 5.061$	-0.329**			
3. Cognitive concern	$6.461 \pm 4.788$	-0.410**	0.782**		
4. Anxiety	$7.647 \pm 6.950$	-0.386**	0.551**	0.595**	

<sup>\*\*</sup>p < 0.01.

has adequate reliability and validity (33). We used the Chinese version, validated previously (34). Internal consistency in our sample was 0.82 for anxiety.

#### **Analysis**

Analyses were conducted using the SPSS software package (v. 26.0 for Windows; IBM Corp., Armonk, NY, USA). Mediation tests (displayed in **Figure 1**) were conducted using the PROCESS macro (35). Descriptive statistics and correlation analysis were used. We used the bias-corrected non-parametric percentile Bootstrap confidence interval method to analyze the mediating effect.

#### **RESULTS**

#### **Descriptive Statistics**

There was a final valid sample of N=464 participants (75 males and 389 females), with an effective response rate of 81.55%. Mean age was 21.55 years (SD=4.00), and most participants were women (n=389, 83.84%). The distribution of anxiety levels on the DASS-21 in this study is shown in **Table 1**.

**Table 2** displays the Pearson correlation matrix and descriptive information on the sample and measures used in the primary analyses. 464 participants had attentional control scores ranging from 31 to 75 (M=52.108, SD=7.134), anxiety scores from 0 to 28 (M=7.647, SD=6.950), physical concern scores from 0 to 21 (M=6.810, SD=5.061), and cognitive concern scores from 0 to 21 (M=6.461, SD=4.788).

TABLE 3 | Regression analysis of relationships among model variables.

Outcome variable	Predictor	R	$R^2$	F	В	t
Anxiety		0.410	0.168	46.536		
	Gender				-2.583	-3.223**
	Attentional control				-0.373	-9.019**
Physical concern		0.349	0.122	31.870		
	Gender				-1.590	-2.651**
	Attentional control				-0.231	−7.470**
Cognitive concern		0.418	0.175	48.909		
	Gender				-1.097	-1.996*
	Attentional control				-0.274	-9.640**
Anxiety		0.636	0.404	77.734		
	Gender				-1.565	-2.284*
	Physical concern				0.284	3.562**
	Cognitive concern				0.517	5.955**
	Attentional control				-0.166	-4.317**

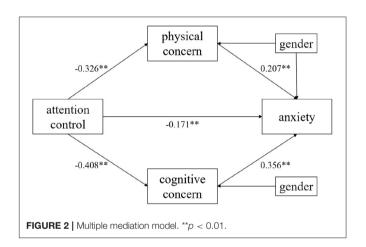
<sup>\*</sup>p < 0.05, \*\*p < 0.01.

There were significant correlations between the different variables. People with lower attentional control ability had a higher level of physical concern and cognitive concern, and showed greater anxiety.

#### **Mediation Models**

According to the hypothesis, the bias-checked non-parametric percentile confidence interval Bootstrap method was used to test for mediating effects. Due to the gender imbalance of participants, the gender factor was controlled. Five thousand Bootstrap samples were drawn to estimate 95% confidence intervals for mediating effects, and multiple mediation analyses were conducted with attentional control as the independent variable, physical and cognitive concerns as mediating variables, anxiety as the dependent variable, and gender as the covariate variable. The results are shown in **Table 3**, and the multiple mediation model obtained from the results is shown in **Figure 2**. The *p*-value of each path is lower than 0.01. From the model, attentional control not only directly predicted anxiety, but also indirectly predicted anxiety through physical and cognitive concerns.

The total effect size of the model was -0.373 and the direct effect size was -0.166. Physical and cognitive concerns partially mediated the relationship between attentional control and anxiety. The 95% confidence interval for the indirect effect of "attentional control  $\rightarrow$  physical concern  $\rightarrow$  anxiety" was (-0.115, -0.022), with a mediated effect size of -0.066. The 95% confidence interval for the indirect effect of "attentional control  $\rightarrow$  cognitive concern  $\rightarrow$  anxiety" was (-0.209, -0.086), with a mediated effect size of -0.142. The total indirect effect size was -0.207 (Table 4). The 95% confidence interval of each path did not include 0, indicating that the mediating effects of physical and cognitive concerns were statistically significant. These findings further support the hypothesis that physical concern and cognitive concern have significant mediating effects between attentional control and anxiety.



# **DISCUSSION**

At present, increasing empirical research has examined the impact of anxiety-related cognitive risk factors on healthy people. We proposed the present study based on the research idea of previous studies related to COVID-19 (36–38), exposing the potential mechanisms of attentional control on anxiety through path analysis. The purpose of this study was to investigate the role of physical and cognitive concerns, in relation to attentional control and anxiety. Our results provide support for the hypothesis that regarding the positive effects of attentional control during the pandemic: Attentional control is strongly associated with anxiety and anxiety sensitivity. There was a significant negative correlation between better attentional control ability and anxiety, and this negative connection can be explained by physical and cognitive concern dimensions of anxiety sensitivity.

# The Relationship Between Attentional Control and Anxiety

This study examined the relationship between attentional control and anxiety during the pandemic, and results build on prior research. High attentional control has been found to influence individuals' attention bias, making them less sensitive to threatening stimuli when confronted with negative information, as well as allowing the individual to shift attention better away from threat stimuli (18, 39), which is supported by this study. During the pandemic, individuals with higher attentional control have a better ability to focus and divert attention from distressing stimuli, including interoceptive experiences putatively associated with threat. On the one hand, they do not pay excessive attention to negative information associated with the pandemic; on the other hand, even if they do, they can immediately divert attention away from this information. Therefore, the emotional response caused by this information is relatively weak, and anxiety levels are relatively low. At the same time, results also found that individuals with higher attentional control ability have lower levels of anxiety sensitivity.

TABLE 4 | Bootstrap analysis of mediation effect significance test.

	Effect	BootSE	95% confidence interv		
			Upper limit	Lower limit	
M1 physical concern	-0.066	0.024	-0.115	-0.022	
M2 cognitive concern	-0.142	0.032	-0.209	-0.086	
M total	-0.207	0.029	-0.268	-0.154	

# **Physical Concern and Anxiety**

Bardeen and Daniel (40) found that anxiety sensitivity has a predictive effect on anxiety, which is supported by this study. This study found that individuals had higher levels of anxiety, partly due to greater fear of anxiety-related sensations, and this fear partly comes from fear of physical sensations caused by anxiety. In terms of physical concern, anxiety sensitivity has the characteristic tendency to further amplify the anxiety response (41). Studies from prior virus outbreaks found that physical concern scores were associated with fear of contracting illness (42, 43). McKay et al. (1) found that physical concern can be a predictor of fear of contracting COVID-19. During the pandemic, individuals have been extremely sensitive to their own health conditions. They may have some physical symptoms due to anxiety, such as rapid heartbeat or chest tightness, and respond to minute changes in physical sensations as indicative of threat (in this case, infection). The findings from this study suggest, however, that attentional control may influence the fearevoking experience of awareness of interoceptive changes during the pandemic.

# Cognitive Concern and Anxiety

This study also found that the fear of anxiety-related feelings also partly comes from the fear of losing control of cognitive or mental functioning. Previous studies found that cognitive concern is related to anxiety (44), which is supported by this study. At the same time, Fergus et al. found that when there are mild physical symptoms, the correlation between anxiety and cognitive concern is stronger. A common concern among the public during the COVID-19 pandemic has been the extent that their cognitive functioning will remain intact [i.e., due to loss of

TABLE 5 | Regression analysis of relationships among model variables (physical, social and cognitive concerns as mediating variables).

Outcome variable	Predictor	R	R <sup>2</sup>	F	В	t
Anxiety		0.410	0.168	46.536		
	Gender				-2.583	-3.223**
	Attentional control				-0.373	-9.019**
Physical concern		0.349	0.122	31.870		
	Gender				-1.590	-2.651**
	Attentional control				-0.231	−7.470**
Social concern		0.371	0.137	36.695		
	Gender				-1.004	-1.608
	Attentional control				-0.270	-8.377**
Cognitive concern		0.418	0.175	48.909		
	Gender				-1.097	-1.996*
	Attentional control				-0.274	-9.640**
Anxiety		0.639	0.409	63.317		
	Gender				-1.569	-2.297*
	Physical concern				0.239	2.890**
	Social concern				0.134	1.942
	Cognitive concern				0.456	4.944**
	Attentional control				-0.157	-4.067**

p < 0.05, p < 0.01.

social capital; (10)], and thus cognitive concern associated with anxiety sensitivity is highly salient. This finding is an extension from the original findings on the benefits of attentional control in managing anxiety reactions (18).

During the COVID-19 pandemic, people often have had mild physical symptoms such as rapid heartbeats due to anxiety, which makes a strong correlation between cognitive concern and anxiety. There are several aspects to the current understanding of cognitive concern. Some researchers believe that cognitive concern is related to fear of cognitive dissonance (30), while others believe that cognitive concern is highly correlated with repetitive thinking (45). Whereas Wheaton et al. (46) argued that cognitive concern in anxiety sensitivity is equivalent to negative meta-cognitive beliefs, which are associated with the belief that thoughts are dangerous (e.g., "I have lost control of my thoughts") or threatening (e.g., "I may lose my mind because of worry") (47), negative meta-cognitive beliefs were found to make anxiety difficult to regulate, thereby exacerbating feelings of threat (48), which in turn increases anxiety levels. The findings from this study deserve additional research, particularly in identifying methods of improving attentional control with corresponding examination of changes in anxiety sensitivity and fear of contracting COVID-19 or other infectious

**TABLE 6** | Bootstrap analysis of mediation effect significance test (physical, social, and cognitive concerns as mediating variables).

	Effect	BootSE	95% confidence interval	
			Upper limit	Lower limit
M1 physical concern	-0.055	0.023	-0.104	-0.013
M2 social concern	-0.036	0.018	-0.072	0.001
M3 cognitive concern	-0.125	0.033	-0.195	-0.066
M total	-0.216	0.028	-0.276	-0.164

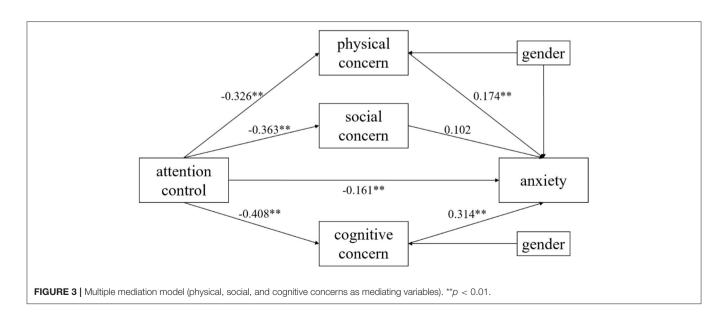
diseases. Recent research has shown that smartphone-based attentional control training has been effective in alleviating anxiety (49). Rapid administered interventions of this sort could be implemented to further isolate the effects of attentional control on anxiety disorder processes.

In addition, this study had used three dimensions of anxiety sensitivity—physical concern, cognitive concern, and social concern as mediating variables for further analysis, and the results showed that the regression coefficient of social concern was not significant. And the 95% confidence interval for the indirect effect of "attentional control  $\rightarrow$  social concern  $\rightarrow$  anxiety" was (-0.072, 0.001)include 0. These showed the mediating effect of social concern was not significant (see **Tables 5**, **6**; **Figure 3**), indicating that attentional control cannot affect anxiety levels through social concern. This suggests that during the pandemic, individuals' attention was primarily focused on his own situation, ignoring the external society's evaluation of himself, which has implications for future interventions when emergencies occur.

#### LIMITATIONS

The strengths of this study are that the survey was conducted online, with a high number of participants (464), and using three scales with good reliability. The results can help effective prevention and intervention of anxiety.

This study still has some limitations. First of all, this study is a cross-sectional study, unable to investigate the direction between variables. Therefore it is not possible to know whether attentional control contributes directly or indirectly to the reduction of anxiety. Future studies can use longitudinal research or experimental methods to explore the causal relationship between variables. Secondly, the data in this research are all from self-reports. Objectivity and authenticity of data cannot be guaranteed. Future research should integrate other information channels to collect data, such as from family and friends. Data



from different sources can be mutually confirmed, so that the research can obtain more objective results.

In sum, the current study indicates that attentional control is negatively correlated with physical concern, cognitive concern and anxiety, and physical and cognitive concerns play a mediating role between attentional control and anxiety.

## **DATA AVAILABILITY STATEMENT**

The raw data supporting the conclusions of this article will be made available by the authors, without undue reservation.

#### **ETHICS STATEMENT**

The studies involving human participants were reviewed and approved by The Ethics Committee of Tianjin Normal

#### **REFERENCES**

- McKay D, Yang H, Elhai J, Asmundson G. Anxiety regarding contracting COVID-19 related to interoceptive anxiety sensations: the moderating role of disgust propensity and sensitivity. *J Anxiety Disord*. (2020) 73:102233. doi: 10.1016/j.janxdis.2020.102233
- Elhai JD, Yang H, McKay D, Asmundson GJG. COVID-19 anxiety symptoms associated with problematic smartphone use severity in Chinese adults. J Affect Disord. (2020) 274:576–82. doi: 10.1016/j.jad.2020. 05.080
- 3. Wang J, Gao W, Chen M, Ying X, Tan X, Liu X. Survey report on social mentality under the COVID-19based on the data analysis from January 24 to 25, 2020. *Nat. Governance Weekly.* (2020) Z1:55–64. doi: 10.16619/j.cnki.cn10-1264/d.2020.z1.014
- Chang J, Yuan Y, Wang D. Mental health status and its influencing factors among college students during the epidemic of COVID-19. J South Med Univ. (2020) 40:171-6. doi: 10.12122/j.issn.1673-4254.2020. 02.06
- Eysenck MW, Derakshan N, Santos R, Calvo MG. Anxiety and cognitive performance: attentional control theory. *Emotion*. (2007) 7:336–53. doi: 10.1037/1528-3542.7.2.336
- Zayfert C, Dums AR, Ferguson RJ, Hegel MT. Health functioning impairments associated with posttraumatic stress disorder, anxiety disorders, and depression. J Nerv Mental Dis. (2002) 190:233–40. doi: 10.1097/00005053-200204000-00004
- Liu H, Guo D. A research of the relationship between pretest anxiety, achievement goal orientation and test performance. *Psychol Dev Educ*. (2003) 2:64–8. doi: 10.3969/j.issn.1001-4918.2003.02.012
- Zhang R, Yuan L. Research on the relationship between foreign language anxiety, self-efficacy and English performance. *Psychol Dev Educ.* (2004) 3:58– 63. doi: 10.3969/j.issn.1001-4918.2004.03.012
- Darcy K, Davila J, Beck JG. Is social anxiety associated with both interpersonal avoidance and interpersonal dependence? Cogn Ther Res. (2005) 29:171– 86. doi: 10.1007/s10608-005-3163-4
- Asmundson GJG, Paluszek MM, Landry CA, Rachor GS, McKay D, Taylor S. Do pre-existing anxiety-related and mood disorders differentially impact COVID-19 stress responses and coping? *J Anxiety Disord*. (2020) 74:102271. doi: 10.1016/j.janxdis.2020.102271
- Dolan RJ. Emotion, cognition, and behavior. Science. (2002) 298:1191– 4. doi: 10.1126/science.1076358
- Phelps EA. Emotion and cognition: insights from studies of the human amygdala. Annu Rev Psychol. (2006) 57:27–53. doi: 10.1146/annurev.psych.56.091103.070234
- Pessoa L. On the relationship between emotion and cognition. Nat Rev Neurosci. (2008) 9:148–58. doi: 10.1038/nrn2317

University. Written informed consent for participation was not required for this study in accordance with the national legislation and the institutional requirements.

#### **AUTHOR CONTRIBUTIONS**

HY designed the study protocol. YG conducted data collection and conducted data management, cleaning, and analysis. YG and HY wrote the first draft of the paper. JE and DM substantially revised the manuscript. All authors contributed to the article and approved the submitted version.

#### **FUNDING**

A portion of this study was supported by a grant from the National Social Science Major Project of China (20ZDA079).

- Fenske MJ, Raymond JE, Kunar MA. The affective consequences of visual attention in preview search. Psycho Bull Rev. (2004) 11:1055– 61. doi: 10.3758/BF03196736
- Gao X, Wang QC, Jackson T, Zhao G, Liang Y, Chen H. Biases in orienting and maintenance of attention among weight dissatisfied women: an eye-movement study. *Behav Res Ther.* (2011) 49:252–9. doi: 10.1016/j.brat.2011.01.009
- Schmidt NB, Richey JA, Buckner JD, Timpano KR. Attention training for generalized social anxiety disorder. J Abnorm Psychol. (2009) 118:5– 14. doi: 10.1037/a0013643
- Richards HJ, Benson V, Donnelly N, Hadwin JA. Exploring the function of selective attention and hypervigilance for threat in anxiety. Clin Psychol Rev. (2014) 34:1–13. doi: 10.1016/j.cpr.2013.10.006
- Derryberry D, Reed MA. Anxiety-related attentional biases and their regulation by attentional control. J Abnorm Psychol. (2002) 111:225– 36. doi: 10.1037/0021-843X.111.2.225
- Muris P, de Jong PJ, Engelen S. Relationships between neuroticism, attentional control, and anxiety disorders symptoms in non-clinical children. *Pers Individ Dif.* (2004) 37:789–97. doi: 10.1016/j.paid.2003.10.007
- Muris P, van der Pennen E, Sigmond R, Mayer B. Symptoms of anxiety, depression, and aggression in non-clinical children: relationships with selfreport and performance-based measures of attention and effortful control. Child Psychiatry Hum Dev. (2008) 39:455–67. doi: 10.1007/s10578-008-0101-1
- Reinholdt-Dunne ML, Mogg K, Bradley BP. Attentional control: relationships between self-report and behavioural measures, and symptoms of anxiety and depression. Cogn Emot. (2013) 27:430–40. doi: 10.1080/02699931.2012.715081
- Morrison AS, Heimberg RG. Attentional control mediates the effect of social anxiety on positive affect. *J Anxiety Disord.* (2013) 27:56– 67. doi: 10.1016/j.janxdis.2012.10.002
- Reiss S, Peterson RA, Gursky DM, McNally RJ. Anxiety sensitivity, anxiety frequency and the prediction of fearfulness. *Behav Res Ther.* (1986) 24:1– 8. doi: 10.1016/0005-7967(86)90143-9
- Krebs G, Hannigan LJ, Gregory AM, Rijsdijk FV, Eley TC. Reciprocal links between anxiety sensitivity and obsessive-compulsive symptoms in youth: a longitudinal twin study. *J Child Psychol Psychiatry*. (2020) 61:979– 87. doi: 10.1111/jcpp.13183
- Vincent N, Walker J. Anxiety sensitivity: Predictor of sleep-related impairment and medication use in chronic insomnia. *Depress Anxiety.* (2001) 14:238–43. doi: 10.1002/da.1073
- Muris P, Schmidt H, Merckelbach H, Schouten E. Anxiety sensitivity in adolescents: factor structure and relationships to trait anxiety and symptoms of anxiety disorders and depression. *Behav Res Ther.* (2001) 39:89– 100. doi: 10.1016/S0005-7967(99)00179-5

Pollock RA, Carter AS, Avenevoli S, Dierker LC, Chazan-Cohen R, Merikangas KR. Anxiety sensitivity in adolescents at risk for psychopathology. *J Clin Child Adolesc Psychol*. (2002) 31:343–53. doi: 10.1207/S15374424JCCP3103\_06

- Olatunji BO, Wolitzky-Taylor KB. Anxiety sensitivity and the anxiety disorders: a meta-analytic review and synthesis. *Psychol Bull.* (2009) 135:974– 99. doi: 10.1037/a0017428
- Montag C, Becker B, Gan C. The multipurpose application wechat: a review on recent research. Front Psychol. (2018) 9:2247. doi: 10.3389/fpsyg.2018.02247
- Taylor S, Zvolensky MJ, Cox BJ, Deacon B, Heimberg RG, Ledley DR, Cardenas SJ. Robust dimensions of anxiety sensitivity: development and initial validation of the anxiety sensitivity index-3. *Psychol Assess*. (2007) 19:176–88. doi: 10.1037/1040-3590.19.2.176
- 31. Wang L, Liu W, Zhu X, Wang Y, Li L, Yang Y, et al. Validity and reliability of the Chinese version of the anxiety sensitivity index-3 in healthy adult women. *Chin Mental Health J.* (2014) 28:767–71. doi: 10.3969/j.issn.1000-6729.2014.10.008
- 32. Lovibond SH, Lovibond PF. Manual for the Depression Anxiety Stress Scales. 2nd ed. Sydney, NSW: Psychology Foundation (1995).
- 33. Zanon C, Brenner RE, Baptista MN, Vogel DL, Rubin M, Al-Darmaki FR, et al. Examining the dimensionality, reliability, and invariance of the depression, anxiety, and stress scale-21 (DASS-21) across eight countries. Assessment. (2020). doi: 10.1177/1073191119887449. [Epub ahead of print].
- Wang K, Shi HS, Geng FL, Zou LQ, Tan SP, Wang Y, et al. Cross-cultural validation of the depression anxiety stress scale-21 in China. *PsycholAssess*. (2016) 28:e88–100. doi: 10.1037/pas0000207
- Hayes AF. Introduction to Mediation, Moderation, and Conditional Process Analysis: A Regression-Based Approach (2nd Edn). New York, NY: Guilford (2018).
- Bakioğlu F, Korkmaz O, Ercan H. Fear of COVID-19 and positivity: mediating role of intolerance of uncertainty, depression, anxiety, and stress. *Int J Mental Health Add.* (2020). doi: 10.1007/s11469-020-00331-y. [Epub ahead of print].
- Landi G, Pakenham KI, Boccolini G, Grandi S, Tossani E. Health anxiety and mental health outcome during COVID-19 lockdown in Italy: the mediating and moderating roles of psychological flexibility. Front Psychol. (2020) 11:2195. doi: 10.3389/fpsyg.2020.02195
- Liu S, Lithopoulos A, Zhang CQ, Garcia-Barrera MA, Rhodes RE. Personality and perceived stress during COVID-19 pandemic: testing the mediating role of perceived threat and efficacy. Pers Individ Dif. (2021) 168:110351. doi: 10.1016/j.paid.2020.110351
- Rapee RM, Heimberg RG. A cognitive-behavioral model of anxiety in social phobia. Behav Res Ther. (1997) 35:741– 56. doi: 10.1016/S0005-7967(97)00022-3
- Bardeen JR, Daniel TA. Anxiety sensitivity and attentional bias to threat interact to prospectively predict anxiety. Cogn Behav Ther. (2018) 47:482– 94. doi: 10.1080/16506073.2018.1466911
- 41. Deacon BJ, Abramowitz JS, Woods CM, Tolin DF. The anxiety sensitivity index revised: psychometric properties and factor

- structure in two nonclinical samples. Behav Res Ther. (2003)  $41:1427-49.\ doi: 10.1016/S0005-7967(03)00065-2$
- Blakey SM, Reuman L, Jacoby RJ, Abramowitz JS. Tracing "Fearbola": psychological predictors of anxious responding to the threat of ebola. Cognit Ther Res. (2015) 39:816–25. doi: 10.1007/s10608-015-9701-9
- Blakey SM, Abramowitz JS. Psychological predictors of health anxiety in response to the zika virus. J Clin Psychol Med Settings. (2017) 24:270– 8. doi: 10.1007/s10880-017-9514-y
- Fergus TA, Kelley LP, Griggs JO. The combination of health anxiety and somatic symptoms: Specificity to anxiety sensitivity cognitive concerns among patients in primary care. *Psychiatry Res.* (2016) 239:117–21. doi: 10.1016/j.psychres.2016.02.067
- Rector NA, Szacun-Shimizu K, Leybman M. Anxiety sensitivity within the anxiety disorders: Disorder-specific sensitivities and depression comorbidity. Behav Res Ther. (2007) 45:1967–75. doi: 10.1016/j.brat.2006. 09.017
- Wheaton MG, Deacon BJ, McGrath PB, Berman NC, Abramowitz JS. Dimensions of anxiety sensitivity in the anxiety disorders: Evaluation of the ASI-3. J Anxiety Disord. (2012) 26:401–8. doi: 10.1016/j.janxdis.2012.01.002
- Wells A. Metacognitive Therapy for Anxiety and Depression. New York, NY: Guilford (2009).
- Bailey R, Wells A. Metacognitive beliefs moderate the relationship between catastrophic misinterpretation and health anxiety. *J Anxiety Disord*. (2015) 34:8–14. doi: 10.1016/j.janxdis.2015.05.005
- Min-Hung T, Yuh-Ming H, Sue-Hwang C, Hsiao-Ju C. Home-delivered attention bias modification training via smartphone to improve attentional control in sub-clinical generalized anxiety disorder: a randomized, controlled multi-session experiment. J Affect Disord. (2019) 246:444–51. doi: 10.1016/j.jad.2018.12.118

**Conflict of Interest:** The authors declare that the research was conducted in the absence of any commercial or financial relationships that could be construed as a potential conflict of interest.

**Publisher's Note:** All claims expressed in this article are solely those of the authors and do not necessarily represent those of their affiliated organizations, or those of the publisher, the editors and the reviewers. Any product that may be evaluated in this article, or claim that may be made by its manufacturer, is not guaranteed or endorsed by the publisher.

Copyright © 2021 Guo, Yang, Elhai and McKay. This is an open-access article distributed under the terms of the Creative Commons Attribution License (CC BY). The use, distribution or reproduction in other forums is permitted, provided the original author(s) and the copyright owner(s) are credited and that the original publication in this journal is cited, in accordance with accepted academic practice. No use, distribution or reproduction is permitted which does not comply with these terms.